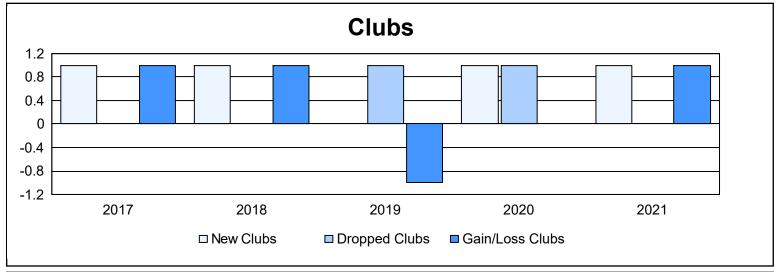
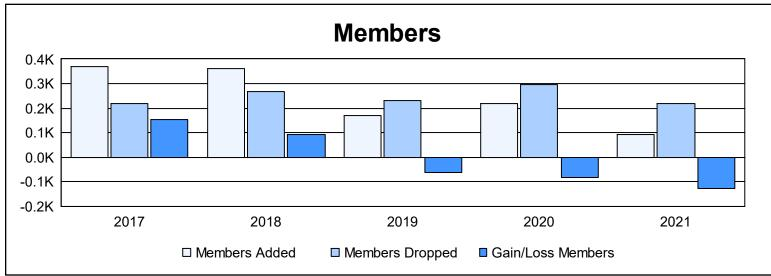
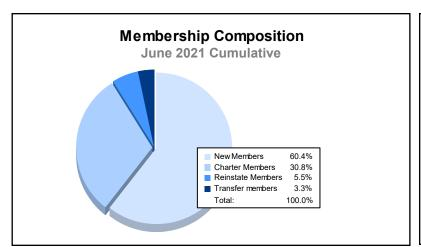
District LD 7

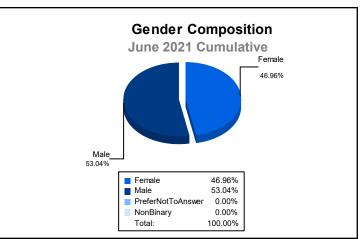
As of June 2021 Cumulative

Year	New Clubs	Dropped Clubs	Gain/ Loss Clubs	New Members	Charter Members	Reinstate Members	Transfer Members	Total Member Added	Total Members Dropped	Gain/ Loss Members
2016-2017	1	0	1	293	60	15	3	371	217	154
2017-2018	1	0	1	327	25	6	5	363	269	94
2018-2019	0	1	-1	166	3	0	2	171	232	-61
2019-2020	1	1	0	179	23	5	10	217	298	-81
2020-2021	1	0	1	55	28	5	3	91	218	-127
Average	1	0	0	204	28	6	5	243	247	-4









MBR0065 Page 2 of 2 8/17/2021 9:40:15AM